Cultural Knowledge Encoding

ERDC Engineer Research and Development Center

Dominating:

Activities

Seizing the

Kalev Leetaru, Past Adjunct Faculty, Georgetown University

kalev.Leetaru5@gmail.com

Chris Rewerts, PhD, Research Engineer,

U.S. Army ERDC

Chris.Rewerts@erdc.dren.mil



dvation



US Army Corps of Engineers ®

Sociocultural Capabilities, Methods, Interests

Addressing Socio-Cultural Challenges to Military Operations

"The force lacks sufficient capability to integrate knowledge of the operational environment, such as terrain, infrastructure, and society...contributing to a less holistic assessment of the operational environment."

TRADOC Pam 525-8-5 (February 2014), U.S. Army Functional Concept for Engagement

- Population characterization
- Urban change
- Infrastructure & people
- Sociocultural systems
- Exploiting & sharing knowledge





















A Global Societal-Scale Real-time Dashboard

http://gdeltproject.org



GDELT

About GDELT

Download the Data

Reports/Analyses







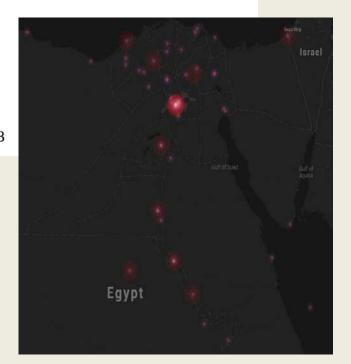
Global Event Database

BAGHDAD. Iraqi leaders criticized Turkey on Monday for bombing Kurdish militants in northern Iraq with airstrikes that they said had left at least one woman dead.


Event Code: 111 Source: IRQ GOV Target: TUR

Event Code: 223 Source: TUR

Target: IRQKRD REB

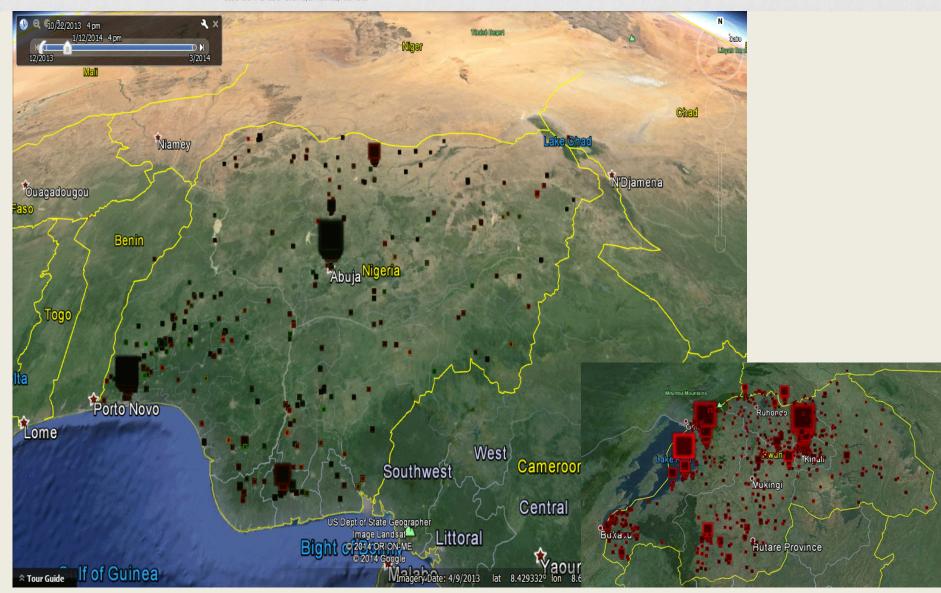


Global Knowledge Graph



The GDELT Project GLOBAL DATABASE OF EVENTS, LANGUAGE, AND TONE





THE GLOBAL CONVERSATION

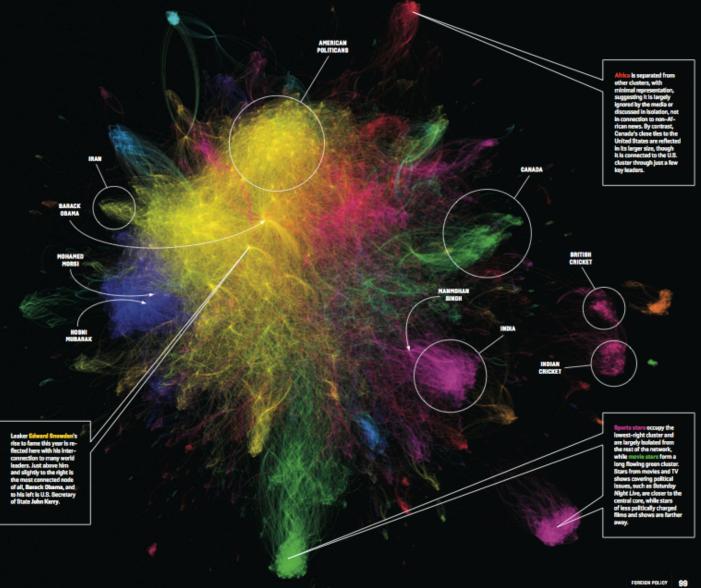
WHAT HAPPENS WHEN YOU TAKE SIX MONTHS OF news coverage from around the world and compile a list of every person mentioned and the people they were mentioned alongside? You get a network of 3 million nodes connected by 42 million links. Based on the open Global Knowledge Graph-a massive compilation of the world's people, organizations, locations, themes, emotions, and events created by sociations, themes, encloses, and events Centero with Kalev Leetaru, one of FFP Global Thinkers, and his colleagues Philip Schrodt and Patrick Brandt—this visualization is a snapshot of the 28,000 newsmal-ers mentioned most frequently from April to October 2013 and the 100,000 connections among them.

The yellow cloud portrays coverage involving the United States, with President Barack Obarna near its center. The left portion encompasses world leaders most heavily interacting with Washington, from Russian President Vladimir Putin to Syrian President Bashar al-Assad, while the top portion comprises major American politicians, like House Speaker John Boehner and Senate Majority Leader Harry Reid.

Geographical regions make up many of the larger colored clusters: Egypt (left-most blue), Africa (top-right red), Canada (right-most green), India (pink). The relative centrality of the regions, their size, and the strength of their ties to the United States and each other give a sense of how prominent each has been in news coverage and, by inference, the degree of importance world leaders give them. Egypt's cluster, for example, is quite large, reflecting the detailed coverage of its struggles. By contrast, iran's far smaller cluster is actually an extension of the U.S. grouping, reflecting the narrow focus on Tehran's nuclear ambitions, which are seen almost completely In the context of its relationship with Washington.

One of the most notable aspects of the visualiza-tion is the isolation of some subjects that receive a lot of news coverage but that have fee the sto anything else happening. For example, the bottom—most green cluster focuses on movie stars, while the lower-right pink cluster focuses on sports. In a sign of just how influential the scandals over leaked intelligence documents have been this year, actor Benedict batch, who plays hacker Julian Assange in The Fifth Estate, forms one of the primary connections between Hollywood and the rest of the network.
This visualization is, in essence, a snapshot of the

global conversation-not only whom we are talking about and how much, but how each separate discussion is connected to every other discussion and the greater whole. It's a new way of gauging what matters to us, and it's just one of the ways in which big data is changing the way we see the world.

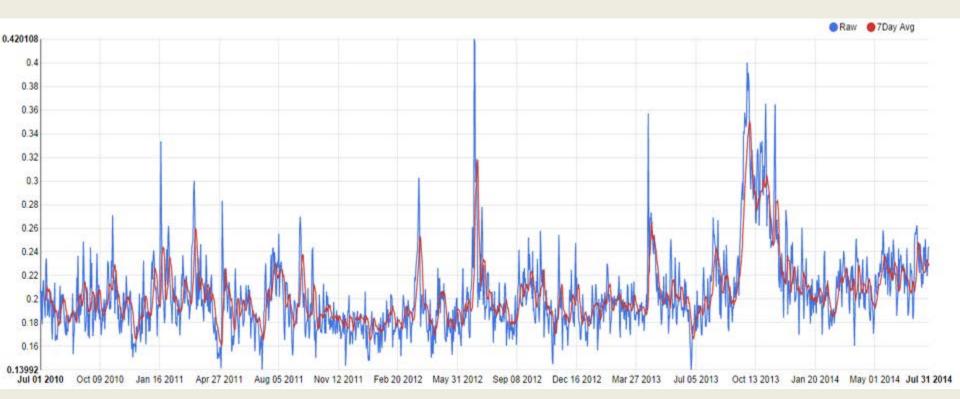






Global Emotions & Themes

2,238 emotions and themes from every article









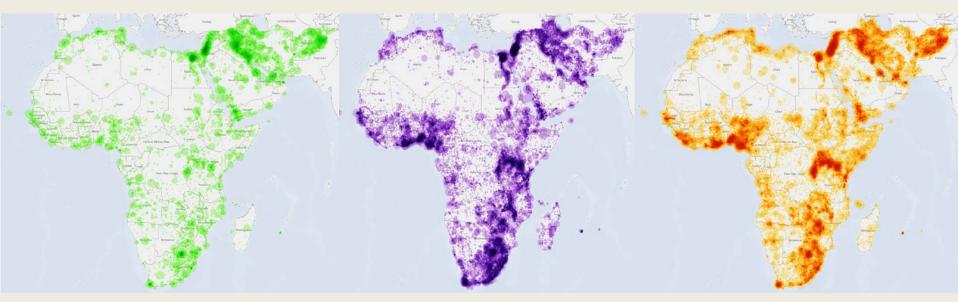






Academic Literature (US Army ERDC)

21 billion words of academic literature, unclassified/declassified reports, and dissertations on Africa and Middle East (JSTOR, DTIC, CIA, CORE, CiteSeerX, Internet Archive) 1945-present, Global Knowledge Graph representation available Summer 2014



USGOV

Academic Lit

News Baseline

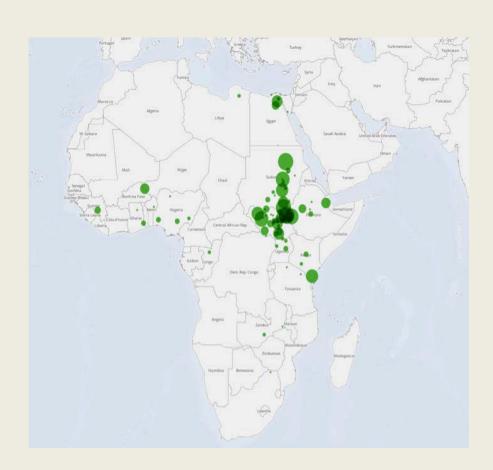
The GDELT Project GLOBAL DATABASE OF EVENTS, LANGUAGE, AND TONE




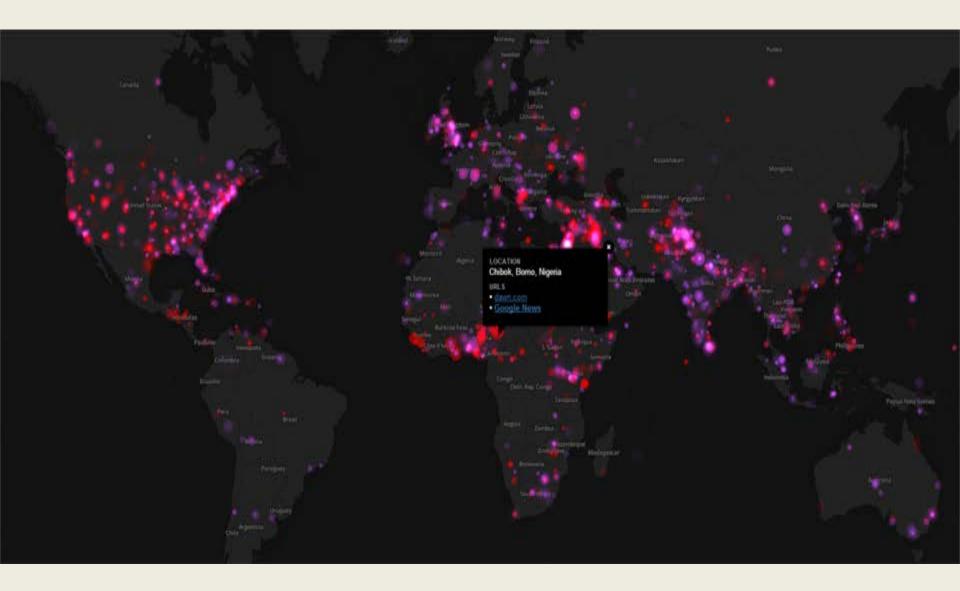














Cultural Knowledge Encoding



Kalev Leetaru, Past Adjunct Faculty, Georgetown University kalev.Leetaru5@gmail.com

Chris Rewerts, PhD, Research Engineer, U.S. Army ERDC

Chris.Rewerts@erdc.dren.mil