Testing of COTS/NDI Products



Joint Service Power Exposition 25 April 2007

Testing of COTS/NDI Products

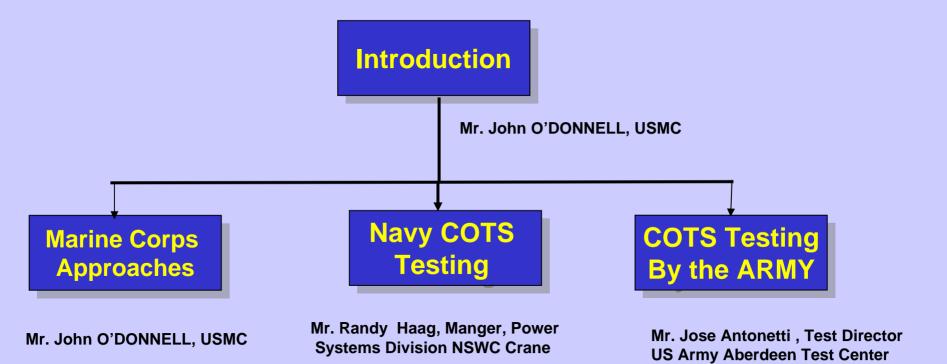


Joint Service Power Exposition 25 April 2007





Session 10



Testing of COTS/NDI Products







USMC Approach

John O'Donnell

John.h.odonnell@usmc.mil

Joint Service Power Exposition 25 April 2007

Testing For Military Use



- Why COTS?
- Cheaper
- Get quicker Avoid Development and Qualification
- Vendor handles Configuration and Tech Data Package
- Faster Delivery Schedule

Why Do We Test?



The operating environment is more extreme

Greater Temperature extremes

Sand and Dust Rain and Salt Air

EMI interference issues

The transportation conditions are more extreme

The power used for power is from Generators (greater surges sags and phase anomalies)

Transportation



- The Marine profile is based on transportation off road 80% of the time.
- The transportation is in the back of truck
- Units are dropped and transported to extreme altitudes and via watercraft.

Testing



- Road Course Testing
- Loose cargo bounce
- Drop Testing
- Lift and Tie Down
- Environmental
- EMI

Vibration USMC way











Testing

Lift and Tie Down





Drop testing










Rail Impact

Testing Transportation











Testing Environmental









-25 to 130F operating with solar

Salt Fog Rain and Humidity Dust and Sand



Testing Environmental





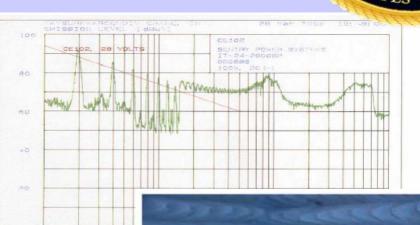



Temperature -40 to 160 F storage
-25 to 130F operating with solar
Salt Fog Rain and Humidity Dust
and Sand

Testing EMI









Do I effect other equipment?

Does other Equipment Effect Me?

Testing Performance







- How will unit work in USMC environment does performance change?
- Does it perform as manufacturer claims?
- What are the safety issues ?
- Human Factors Is it Marine proof?
- Operational Testing with training module and manual evaluation

Sample Power Supply Performance Test Plan

	1 (St I Ian	
2. The following tests and examinations were performed:			
M			
Vigual	Vignal		Vimal
Visual	Visual	Visual	Visual
*Initial Electrical	*Initial Electrical	*Initial Electrical	Initial Electrical
Drift	*Drift	Drift	Drift
*Temperature		*Temperature	*Temperature
Humidity		Humidity	·
Thermal Shock		Thermal Shock	
Altitude		Altitude	
Vibration		Vibration	
Shock		Shock	
Transit Drop		Transit Drop	
Bench Handling		Bench Handling	
Dripproof		Drippoof	
*EMI		*EMI	
Salt Fog		Salt Fog	
*Post Electrical		Post Electrical	Post Electrical
Safety		Safety	
Human Factors		Human Factors	

Testing Conclusion



- How will unit work in USMC environment?
- Will arrive intact?
- What are the limits of operation?
- Is it Marine proof?