



Mortar Weapon Sustainment Effort

17 May 2005

Steven Mozeson Mortar Sustainment IPT DSN 880 4504 Mortars & Hand Grenade Division Armament & Engineering Technology Center Picatinny Arsenal, NJ

Mortar Weapon Sustainment Effort Outline

Systems under Sustainment Effort

- 60mm M224 Lightweight Company Mortar System
- Improved M252 81mm Mortar System
- 120mm Battalion Mortar System

Objectives

- Common Telescopic Cleaning Staff
- Mortar Tube External Coating
- M16/M19 Plotting Board

Summary

Mortar Weapon Sustainment Effort Systems under this Effort

• 60mm M224 Lightweight Company Mortar System

- Light weight highly mobile
- Easily maintained
- Self illuminated fire control
- Consists of:
- M225 Cannon
- M7 Base plate
- M170 Bipod Assembly
- M64/M64A1 Sight Unit

Mortar Weapon Sustainment Effort Systems under this Effort – Cont'd

Improved M252 81mm Mortar System

- Long-range
- Rapid Indirect Fire Support
- HE, Smoke, Illum & IR
- Smoothbore Muzzle Loaded
- Consists of:
 - M253 Cannon
 - M3A1 Base Plate
 - M177 Mortar Mount
 - M64A1 Sight Unit

Mortar Weapon Sustainment Effort Systems under this Effort – Cont'd

120mm Battalion Mortar System

- Close in & Continuous Fire Support
- Increased Range, Lethality, Illum & Smoke Screening
- Transported by trailer (M120) or carrier (M121)

Consists Of:

- M298 Tube Cannon
- M190 Mount/M1100 Trailer
- M67 Sight Unit
- M9 Base plate
- M191 Bipod Carrier
- Adaption Kit

Mortar Weapon Sustainment Effort 60mm M224 Mortar Illustration



Mortar Weapon Sustainment Effort Objectives

Increased Effectiveness for Our Infantry Forces

Pinpoint Areas for Improvement

- User Suggestions
- Analysis of Field Deficiency Reports
- Sustainment Cost Reduction
- Resolution of Issues
 - Discuss with users
 - Analyze representative samples
 - Brainstorm potential solutions; select the best
 - Design, produce prototypes, Test, Qualify

Mortar Weapon Sustainment Effort Common Telescopic Cleaning Staff


Provide a common cleaning tool for the 60mm and


81mm Mortar Systems

- Recommendations by Ft. Benning, Ft. Bragg, and Troops returning from Afghanistan & Iraq
 - Two Mortar Systems Compatibility
 - Avoids logistic costs and complications of two separate systems
 - Troops carry one common staff vs. two
 - Lighter Weight
 - Collapsible, Ergonomic Design
 - Possible Composite Material Incorporation
- 120mm Staff is not a candidate for this effort
 - Resulting Staff would be impractically large and heavy
 - More costly 120 Staff design required for heavy duty use
- Status
 - Completed Pro-E Design at Picatinny
 - Fabricating Prototypes at Picatinny for T&E
 - Providing updated Requirements Package to Potential Contractors

Mortar Weapon Sustainment Effort

Current 60mm Cleaning Staff Illustration





Mortar Weapon Sustainment Effort Mortar Tube External Coating

Provide a more Durable Field Coating

- **Considerations**
 - Both 60mm & 81mm Mortar Tubes have Phosphate Tube Coatings
 - Wear during service exposes shiny steel surfaces
 - Subject to Corrosion
 - Reflective Visible to Enemy Forces
 - Requires More Durable Coating
 - Considering Color-Impregnation of Steel Tube at Production
 - Currently Utilize Spray-On Dry Film Lube For Repair
 - Wears off Need Improved Methodology
 - Needs to Pass Testing Requirements for Wear, Salt Spray, Chemical Exposure, Sand & Dust
- Status
 - Investigating Alternative Coatings for New Tube Production
 - Researching other Military Coating Applications
 - Researching Refurbishment /Color Impregnation for New Tube Production
 - Arranging for Fabrication of Prototypes for T&E

Mortar Weapon Sustainment Effort M16/M19 PLOTTING BOARD - Function


- Portable Mechanical Calculator used to compute the deflection, range and azimuth for indirect firing of the Mortar
 - M16 Plotting Board For 81mm & 120mm Systems
 - M19 Plotting Board For 60mm Systems
 - This smaller sized board may not require upgrading
- Used as back-up for the Mortar Fire Control and Mortar Ballistic Computer
- Out of Production Requires Field Sustainment Support

Mortar Weapon Sustainment Effort M16/M19 PLOTTING BOARD

Considerations

- Three Components: Azimuth Disk, Range Arm and Grid Panel
 - Desire to Separate Three Components for Cleaning
 - Redesign Carry-Bag to Separately Hold Three Pieces
- Current Boards Break under Use
 - Rotating Disk Assembly Cracks
 - White Board Peals over Time
 - Separation of Baseboard Metal Backing during Field Use
- Difficult to Clean
 - Plastic Wheel Brakes and Cracks at Rivet
- Long Turn-Around Time for Replacement Boards
- Status
 - SLA Model Currently under Evaluation at Ft. Benning
 - Picatinny Engineers meeting at Ft. Benning for Evaluation
 - Reviewing Pro- E Drawings prior to Metal Parts Model
 - Preparing Test Plan

Mortar Weapon Sustainment Effort M16 PLOTTING BOARD Photo





Mortar Weapon Sustainment Effort Summary

Sustainment Effort Projects covered in this Presentation:

Common Telescoping Staff

- Applicable 60mm & 81mm Systems
- Joint effort between Mortars at Picatinny & Benet Labs
- Considering both Picatinny In-House and Contractor Designs

Mortar Tube External Coating

- Applicable to 60mm & 81mm Systems
- Joint effort between Picatinny & Benet Labs
- Researching Coating Applications Knowledge Base
- M16/M19 Plotting Board
 - Considering whether to limit to M16 Board 81mm & 120mm Systems
 - Conducted by Mortar Fire Control at Picatinny
 - Researching Nature of Problems and Alternative Designs